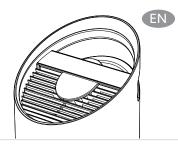
Trů**Sens**_™

Z-3000

Welcome to clean air with TruSens. Thank you for allowing us to join you on your journey towards wellness.

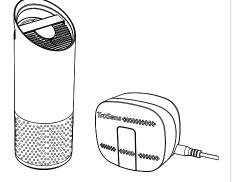
The air you breathe should be clean, no matter where you are in the room. TruSens SensorPod™, PureDirect™ Technology & DuPont™ Filtration ensure the whole room benefits from cleaner air.





IMPORTANT: Before operation of purifier, follow the steps and read our TruSens Owner's Guide at www.trusens.com/z-3000

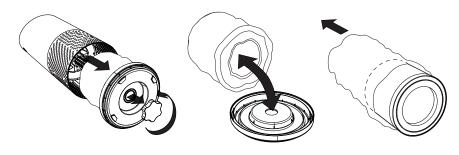
Included in your box



- 1 Air Purifier + Power Cord
- 1 SensorPod[™] + Power Cord

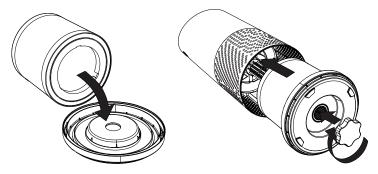
4

1) Remove plastic bag from filter



Unscrew bottom cover and remove plastic bag from filter.

2) Re-attach filter



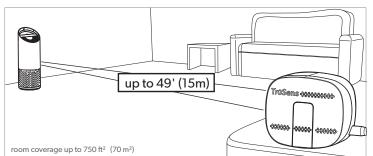
Secure filter on bottom cover and replace inside the purifier.

©2019 ACCO Brands. All rights reserved.

DuPont™ & the Oval logo are trademarks or registered trademarks of E.I. du Pont de Nemours and Company used under license.

3) Set up





Plug-in your air purifier unit and power on.

Plug-in your SensorPod™.

For optimal results, place SensorPod[™] on tabletop or counter across the room, within line of sight of the purifier.

Signal strength may vary by location.



